LENNOX HEARTH PRODUCTS Service Replacement Parts List

BV4000C / BV4000C-2 MODEL YEARS: 1986 - present

| ITEM NO | DESCRIPTION |
|-------------------|--|
| Door Parts | |
| 27M67 | Clip Set, Glass |
| G6000 | Door, Black Cast, H0533 (handle included) |
| 14M72 | Door, Gold, G3000 (handle included) |
| 86-128 | Gasket Kit, 3/4" Door Rope (includes adhesive) |
| 27M81 | Gasket Kit, Glass (10' of 10580) |
| G2000-7 | Glass, Arched 9 3/8 x 15 3/4" (gasket not included) |
| 10300 | Handle Assembly, LB-102214 (does not fit brass doors. handles for brass doors are no longer available) |
| 11529 | Hinge Pin, 10 L 18, Original (requires welding) |
| 11531 | Hinge Pin, Retrofit (requires drill #3 [.213"] & tap 1/4"-28 UNF. order 2 if set is needed) |
| 10362 | Torque Plate (latch) |
| Catalytic Co | mbustor Parts |
| 11000 | Clip, Combustor |
| CLIP-2 | Clip, Combustor (old style - stairstep spring) Looped end may need to be bent for fit this model |
| ESCC | Combustor Assembly 2" (*SN<4645) - Includes ceramics, gasket & housing |
| 14000 | Combustor Assembly 3" (*SN>4645) - Includes ceramics, gasket & housing |
| 11481H | Gasket, Interam Combustor, 11481 (1/16 x 3 x 36") |
| C-200-51 | Hook, Damper (Coil handle with hook for opening / closing damper bypass) |
| 11485 | Housing, Combustor |
| BV100 | Probe, Combustor Temperature |
| Room Air Bl | ower Parts |
| 4020 | Blower Assembly ⊠ |
| 11565 | Disc, Low Limit (for blower, F110°-20F) |
| LB-101495 | Wire Harness, Blower |
| 10050087 | Knob, Rheostat (02107) |
| LB-101496 | Motor, Blower, 1 ea. (includes metal propeller) |
| 26M22 | Power Cord (02071) |
| 42M1401 | Propeller, Blower Motor, metal |
| 528 | Rheostat, Blower Speed Control, 02082 (knob, p/n 10050087, not included) |
| 410-270 | Switch, On/Off (Bypass) |
| 410-260 | Terminal Block, Large |
| 11597 | Wire Harness, Blower |
| Surround Pa | |
| 2046 | Bracket, Surround Trim, 02046 ("L" bracket / corner key. order 2 if set is needed) |
| 00010H | Dart, Plastic, 00010 (1 each. for brass air intake trim) |
| 26M71 | Insulation Set, Surround (11842 & 11843) |
| HO471 | Surround, 32 x 42" (standard), BV4032 |
| 11817 | Trim, Air Intake Housing Gold ✓ |
| 18748 | Trim, Gold Tone, Surround 28 x 36" |
| 2047 | Trim, Gold Tone, Surround 32 x 42" |
| 430XL | Trim, Gold Tone, Surround 32 x 48" |
| 14M71 | Surround w/ Trim, X-Large, BV4832, 32 x 48" |

| Miscellaneous Parts | |
|---------------------|--|
| 26M31 | Ash Drawer Assembly (11777) |
| 26M68 | Module Assembly, Draft Control (11493) |
| 70K99 | Paint, Metallic Black, 12 oz Spray Can, 76-141MB (#6309) |
| 11807 | Panel, Left Blower (louvered body panel) |
| 11809 | Panel, Right Blower (louvered body panel) |
| 14M73 | Cord Change-Over Kit, CCOK-4000 (401030) Needed to transfer the power cord from the right side |
| | of unit to the left side |
| Firebox P | arts |
| 26M72 | Baffle, Tunnel - Upper Channel (does not include damper assembly, P/N 26M73) |
| 11709 | Cover, Ash Dump (w/ gasket 4 1/4 x 4 1/4 x 1/2") |
| 26M73 | Damper Kit (Includes damper, linkage and rod) |
| FB10 | Firebrick, 4 1/2 x 1 1/4" ◆ |
| FB11 | Firebrick, 4 1/2 x 4 3/8" ◆ |
| FB29 | Firebrick, 9 x 1" ◆ |
| FB9 | Firebrick, 9 x 1" w/notch ◆ |
| FB7 | Firebrick, 9 x 2 1/8" (order 2, if set is needed) ◆ |
| FB-1 | Firebrick, 9 x 4 1/2" (order 7, if set is needed) • |
| FB-2 | Firebrick, 9 x 4 1/2" w/notch (order 4, if set is needed) ◆ |
| 11811H | Gasket, Ash Dump, 11811 (4 1/4 x 4 1/4 x 1/2") |
| 37075 | Grate, 4 1/2 x 4 3/8" (order 2, if set is needed) |

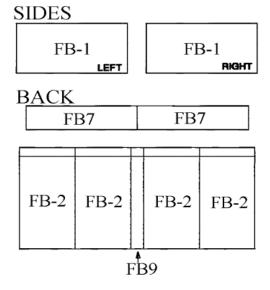
^{*}SN Stove serial number range, parts are compatible with:

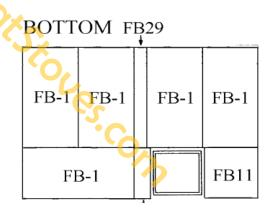
✓ Units manufactured prior to 3/99 may have brass trim and will require replacing both trim pieces to match.

☑ Blower assembly includes 2 blowers w/ propellers, mounting bracket and terminal block.

Firebrick

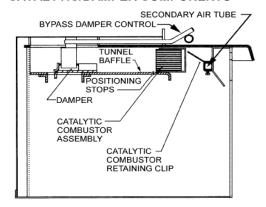
• All firebrick are 1 1/4" thick





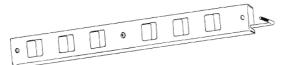
[&]quot;>" = greater than # indicated, "<" = less than # indicated, "-" = numbers within range

CATALYTIC/DAMPER COMPONENTS

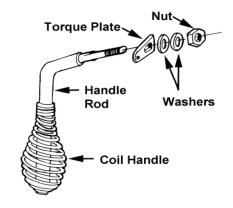


DOOR ASSEMBLY – P/N 14M72 (Gold) and P/N G6000 (Black). Includes handle assembly.

PRIMARY AIR CONTROL DRAFT MODULE (CATALOG #26M68)



HANDLE ASSEMBLY - P/N 10300



DAMPER ASSEMBLY (CATALOG #26M73)

